

Sourcetec HB Simple Exhaust System is made up of a heavy duty balancer with ratchet mechanism, Pull out the required length of hose and lock the hose in this position. To release pull down on the hose again and it will automatically return to its retracted position. Each system comes complete with either low temp or high temp flexible hose and hose saddle. Sourcetec HB Hose and Balancer system can be used as a single drop or hung from a main duct for a complete system. Hoses are available in 4" up to 8" and lengths up to 33ft.

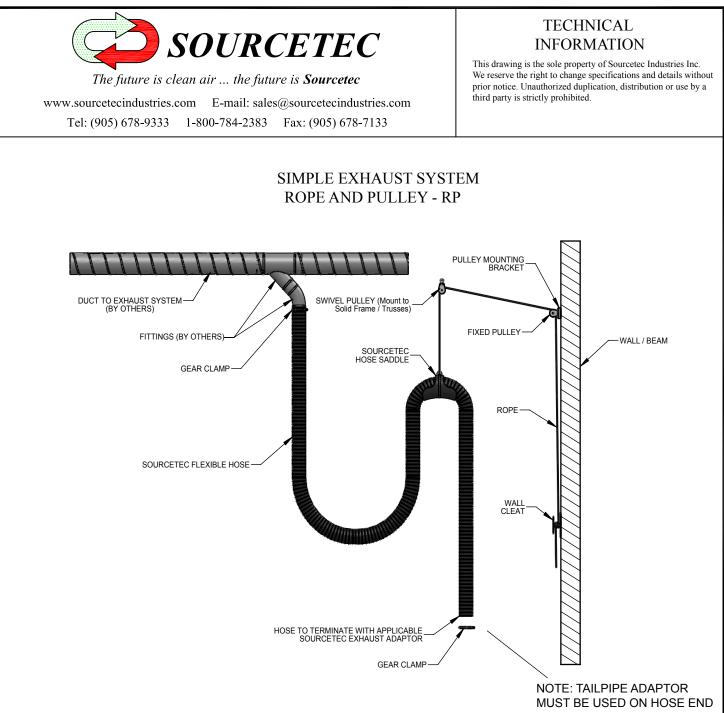
APPLICATIONS:

- Car Garages
- Maintenance Facilities
- Transit Garages
- Military Vehicle Facilities

STANDARD FEATURES:

- Heavy Duty Balancer with safety chain
- Hose Saddle with rings
- Flexible Exhaust Hose
- Gear Clamps

- Wall Bracket
- Exhaust Fan
- Tail Pipe adaptor
- Alternate hoses for
- various applications available



Sourcetec RP Rope and Pulley Simple Exhaust System is made up of rope and pulley mechaisms to lift and lower low temp or high temp flexible hose and hose saddle. Sourcetec RP Rope and Pulley System can be used as a single drop or hung from the main duct for a complete system. Hoses are available in 4" up to 8" Dia and lengths up to 33ft.

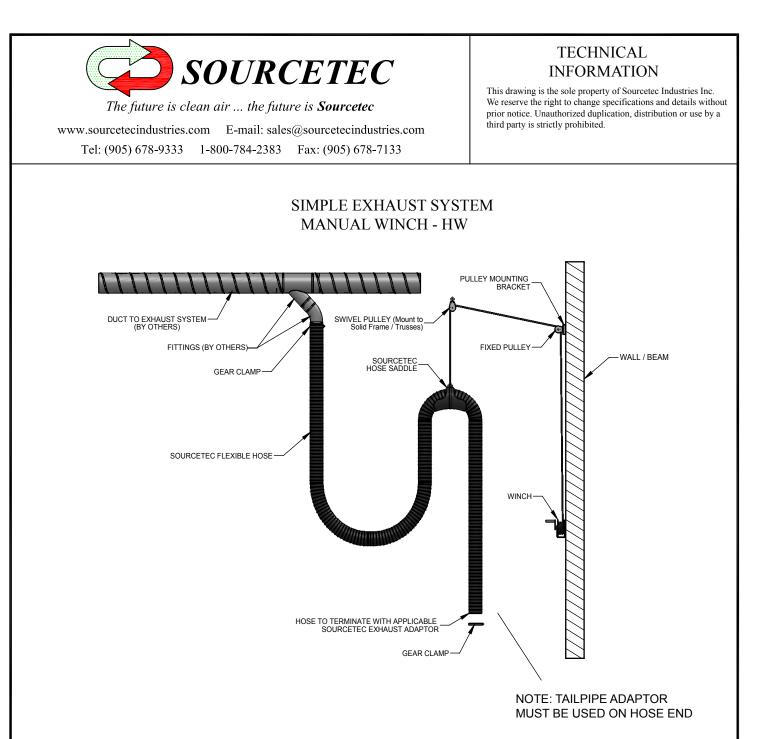
APPLICATIONS:

- Car Garages
- Maintenance Facilities
- Transit Garages
- Military Vehicle Facilities

STANDARD FEATURES:

- Swilvel Pulley with Mounting Plate
- Fixed Pulley with Mounting Plate
- 50ft of Rope
- Wall mounted locking winch
- Hose Saddle
- Flexible Exhaust Hose
- Gear Clamps

- Wall Bracket
- Exhaust Fan
- Tail Pipe adaptor
- Alternate hoses



Sourcetec HW Hose and Winch Simple Exhaust System is made up of rope and pulley mechaisms and a wall mounted winch to lift and lower low temp or high temp flexible hose and hose saddle. Sourcetec HW Hose and Winch can be used as a single drop or hung from the main duct for a complete system. Hoses are available in 4" up to 8" Dia and lengths up to 33ft.

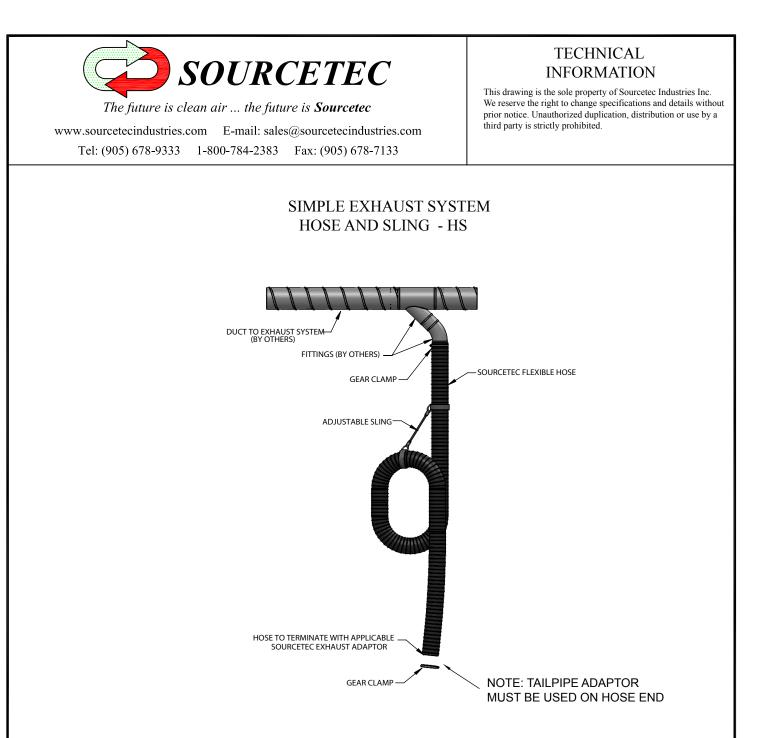
APPLICATIONS:

- Car Garages
- Maintenance Facilities
- Transit Garages
- Military Vehicle Facilities

STANDARD FEATURES:

- Swilvel Pulley with Mounting Plate
- Fixed Pulley with Mounting Plate
- 50ft of Rope
- Wall mounted locking winch
- Hose Saddle with rings
- Flexible Exhaust Hose
- Gear Clamps

- Wall Bracket
- Exhaust Fan
- Tail Pipe adaptor
- Alternate hoses



Sourcetec HS Hose and Sling Simple Exhaust System comes with no lifting mechanisms. The hose is picked up off the ground and held in place by a sling with a hook that is attached to the hose itself. Sourcetec HS Hose and Sling System can be used as a single drop or hung from the main duct for a complete system. Hoses are available in 4" up to 8" Dia and lengths up to 33ft.

APPLICATIONS:

- Car Garages
- Maintenance Facilities
- Transit Garages
- Military Vehicle Facilities

STANDARD FEATURES:

- Hose Saddles
- Hose Slings
- Flexible Exhaust Hose
- Gear Clamps

- Wall Bracket
- Tail Pipe adaptor
- Alternate hoses for various applications available